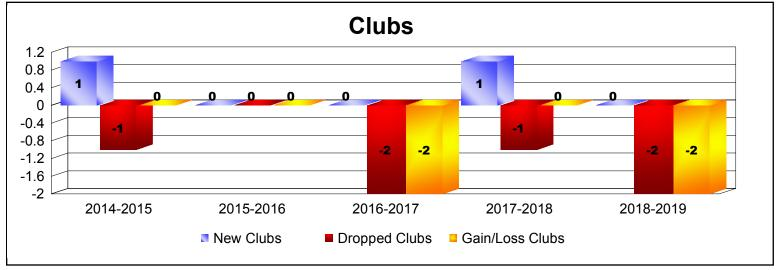
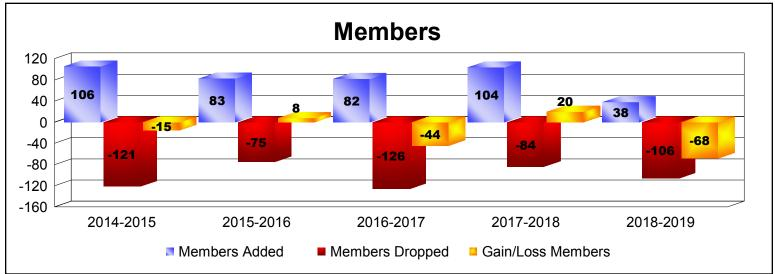
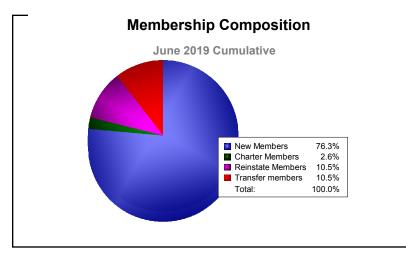
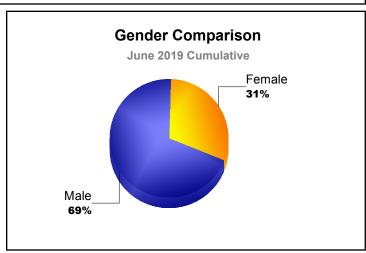
Year	New Clubs	Dropped Clubs	Gain/ Loss Clubs	New Members	Charter Members	Reinstate Members	Transfer Members	Total Member Added	Total Members Dropped	Gain/ Loss Members
2014-2015	1	-1	0	73	22	6	5	106	-121	-15
2015-2016	0	0	0	76	1	4	2	83	-75	8
2016-2017	0	-2	-2	79	1	1	1	82	-126	-44
2017-2018	1	-1	0	68	28	1	7	104	-84	20
2018-2019	0	-2	-2	29	1	4	4	38	-106	-68
Average	0	-1	-1	65	11	3	4	83	-102	-20







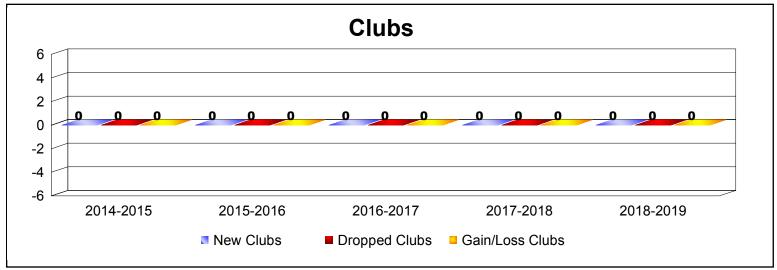


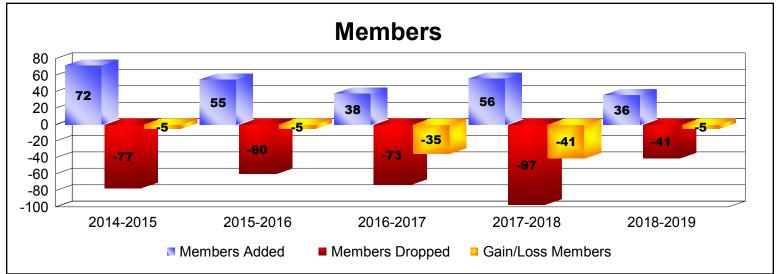
MBR0065 Page 1 of 3 10/3/2019 3:06:58PM

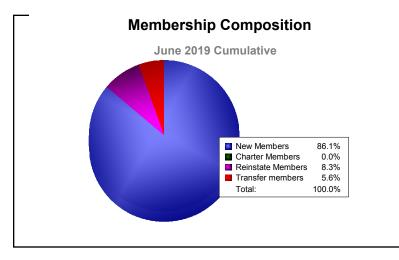
District 19 E IDAHO

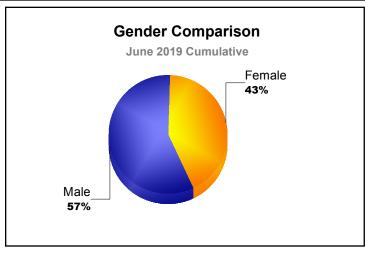
As of June 2019 Cumulative

Year	New Clubs	Dropped Clubs	Gain/ Loss Clubs	New Members	Charter Members	Reinstate Members	Transfer Members	Total Member Added	Total Members Dropped	Gain/ Loss Members
2014-2015	0	0	0	53	0	13	6	72	-77	-5
2015-2016	0	0	0	47	1	3	4	55	-60	-5
2016-2017	0	0	0	35	0	3	0	38	-73	-35
2017-2018	0	0	0	48	0	4	4	56	-97	-41
2018-2019	0	0	0	31	0	3	2	36	-41	-5
Average	0	0	0	43	0	5	3	51	-70	-18

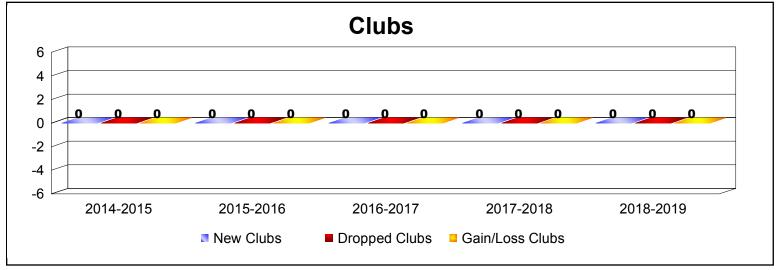


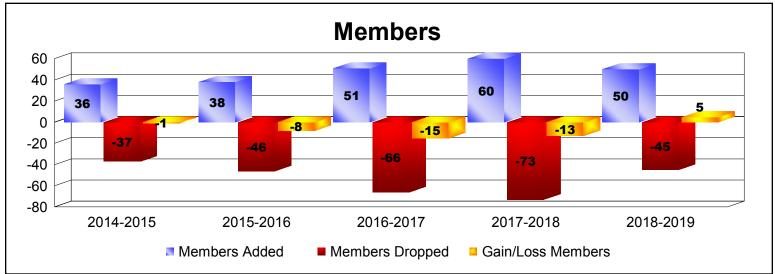


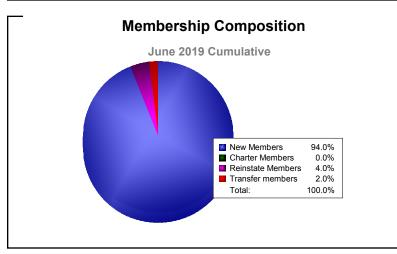


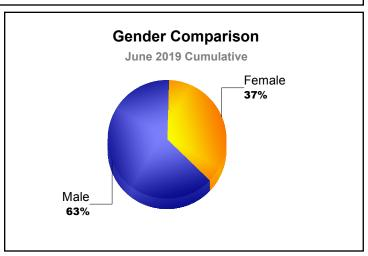


Year	New Clubs	Dropped Clubs	Gain/ Loss Clubs	New Members	Charter Members	Reinstate Members	Transfer Members	Total Member Added	Total Members Dropped	Gain/ Loss Members
2014-2015	0	0	0	32	0	2	2	36	-37	-1
2015-2016	0	0	0	35	0	2	1	38	-46	-8
2016-2017	0	0	0	45	0	3	3	51	-66	-15
2017-2018	0	0	0	53	0	5	2	60	-73	-13
2018-2019	0	0	0	47	0	2	1	50	-45	5
Average	0	0	0	42	0	3	2	47	-53	-6









MBR0065 Page 3 of 3 10/3/2019 3:06:58PM